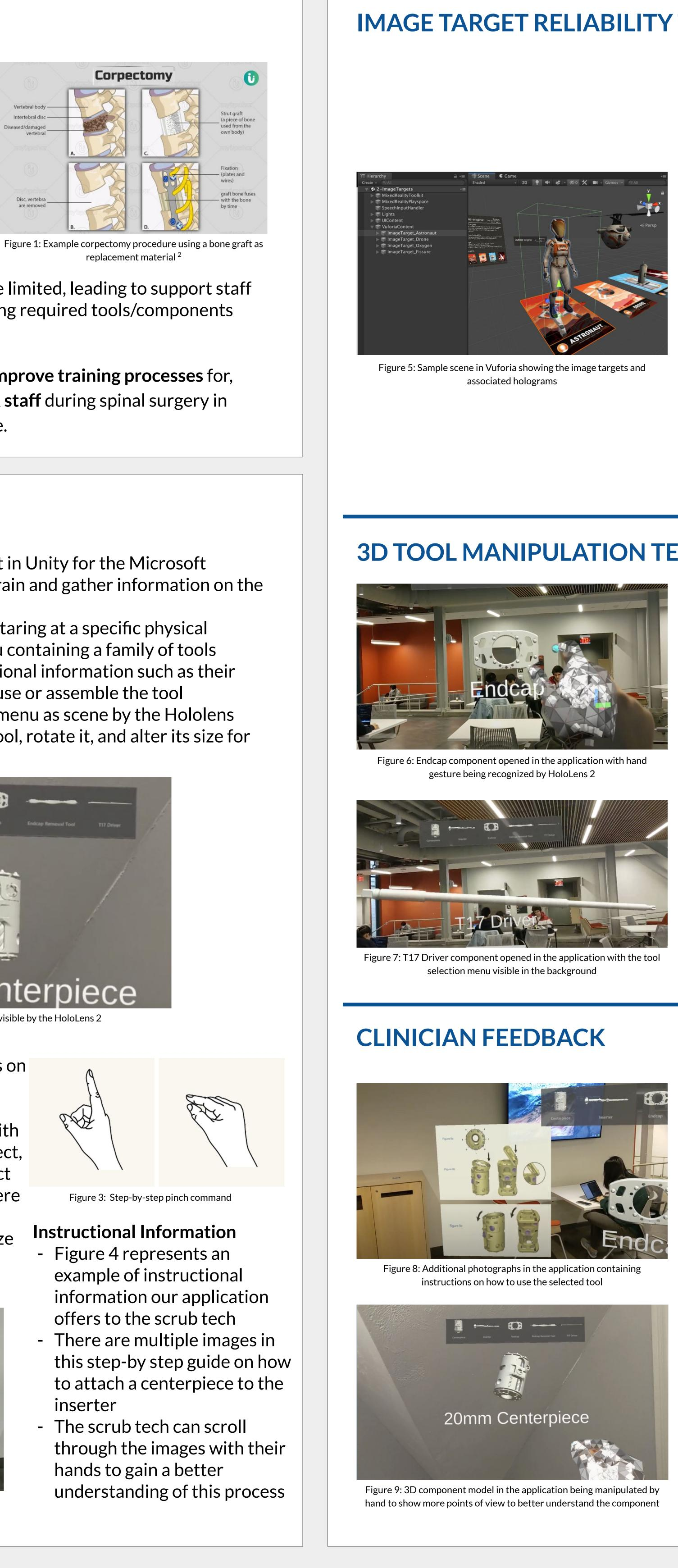


INTRODUCTION

Background

- 17,700 new spinal cord injuries in
- the United States each year ¹
- A corpectomy (removal of a vertebrae) followed by the insertion of a system to stabilize the spine is often needed to prevent further injury and complications



Problem

- Training methods for corpectomies are limited, leading to support staff needing excess time and help identifying required tools/components

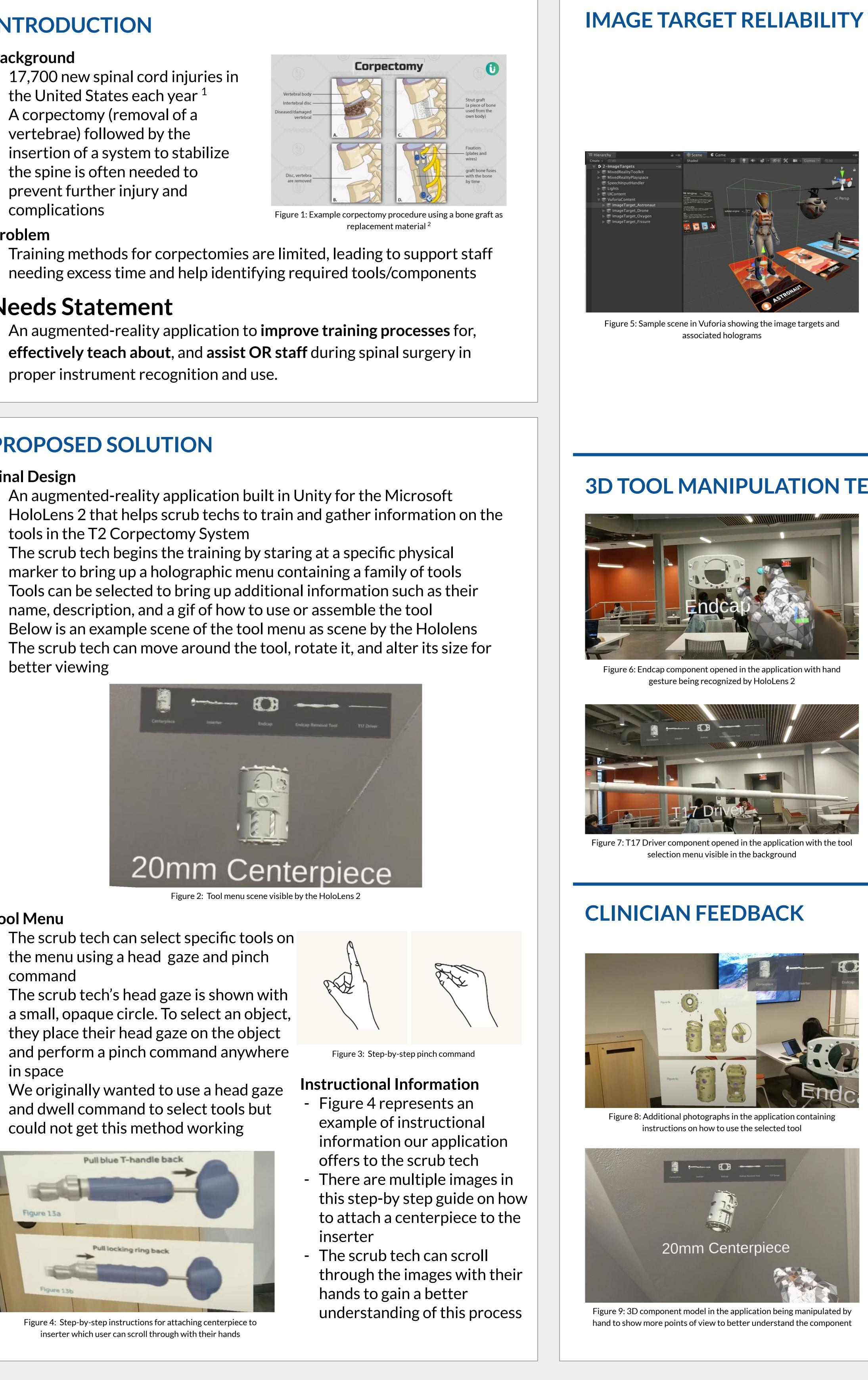
Needs Statement

- An augmented-reality application to **improve training processes** for, effectively teach about, and assist OR staff during spinal surgery in proper instrument recognition and use.

PROPOSED SOLUTION

Final Design

- An augmented-reality application built in Unity for the Microsoft HoloLens 2 that helps scrub techs to train and gather information on the tools in the T2 Corpectomy System
- The scrub tech begins the training by staring at a specific physical marker to bring up a holographic menu containing a family of tools
- name, description, and a gif of how to use or assemble the tool
- The scrub tech can move around the tool, rotate it, and alter its size for better viewing

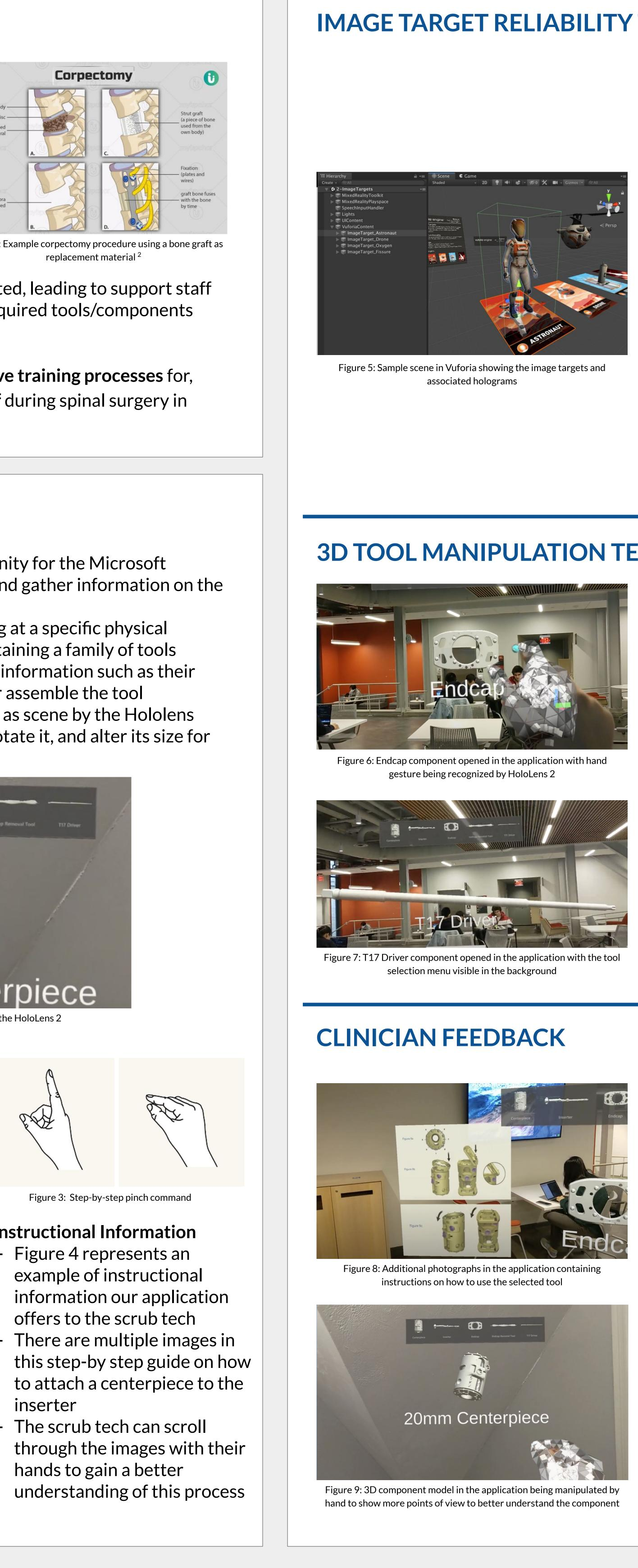


Tool Menu

- The scrub tech can select specific tools on the menu using a head gaze and pinch command
- The scrub tech's head gaze is shown with a small, opaque circle. To select an object, they place their head gaze on the object and perform a pinch command anywhere in space
- We originally wanted to use a head gaze and dwell command to select tools but could not get this method working



Figure 4: Step-by-step instructions for attaching centerpiece to inserter which user can scroll through with their hands



Medtronic Augmented Reality Application

Austin Lin^{1,3}, Mehar Goli^{1,3}, Jack Koscho^{1,2}, Olivia Fernau^{1,3}, Rylee Wayand^{1,2}

¹Biomedical Engineering, ²Mechanical Engineering, ³Electrical and Computer Engineering, Carnegie Mellon University, Pittsburgh, PA

IMAGE TARGET RELIABILITY TESTING Methods

3D TOOL MANIPULATION TESTING

- Tested ability of HoloLens 2 to identify different image targets in varying orientations and at different distances

Results

- HoloLens 2 was able to correctly and reliably identify different image targets in different orientations in the same viewing space
- HoloLens 2 was able to correctly and reliably identify images targets at distances ranging from ~30cm to ~110cm
- Image targets provide a reliable method of user interface with the training system

Methods

- Tested HoloLens 2's responsiveness to hand movements and intended tool manipulation

Results

- HoloLens 2 was able to correctly and reliably track the user's hand movements
- Intended tool manipulations were correctly tracked
- Due to current application settings, tools were only manipulable if in the very center of the HoloLens' field of view

Methods

- Provided Medtronic and two surgeons (Dr. Chua & Dr. Rajpal) with a prototype
- application/presentation to determine optimal uses and additional functionality

Results

- Ultimately determined that our application will likely be used as a training tool outside of the operating room
- Suggested inclusion of images, instructional videos, etc. to provide user with additional information about each tool
- Interactive learning with tools & components has great potential in clinical setting

MANUFACTURING COST, MARKET ANALYSIS, **PATENTING, REIMBURSEMENTS**

Manufacturing Costs

- HoloLens 2 is \$3500; outsourced
- No other physical components to manufacture

Market Analysis

- staff can benefit largely from the system

- limiting end effect on costs for the patients

Patentability

- No patent pending for our solution

 - method of training)

Reimbursement

- already covered by Medicare
- Increase in price of the procedure may or may not occur
- increase depending on their insurance - Applicable codes:
- 63081, 63082: Vertebral corpectomy

CONCLUSIONS

- operation
- information for scrub techs

- to learn about the system

ACKNOWLEDGEMENTS

We would like to thank Dr. Conrad Zapanta, the Medtronic Team - Jerald Redmond, Julien Provost and Brian Butler, as well as our our TA, Argaja for their consistent support and guidance throughout this project. We also want to thank Dr. Rajpal and Dr. Chua for providing userbas feedback throughout our project as well. The feedback received was instrumental in helping the development of our project. We would also like to thank Medtronic for providing us with a HoloLens and computer for development in this project.

REFERENCES

1) "Spine Structure & Function: Parts & Segments, Spine Problems, Spine Health." Cleveland Clinic, https://my.clevelandclinic.org/health/articles/10040-spine-structure-and-function 2) Corpectomy: Procedure, purpose, results, cost, price. myUpchar. (n.d.). Retrieved November 13, 2021, from https://www.myupchar.com/en/surgery/corpectomy. 3) Corpectomy: Procedure, purpose, results, cost, price. myUpchar. (n.d.). Retrieved November 13, 2021, from https://www.myupchar.com/en/surgery/corpectomy. 4) "The Guardian: Epidemic of Untreatable Back and Neck Pain Costs Billions." University of Washington - Department of Global Health, 10 Feb. 2017,

https://globalhealth.washington.edu/news/2017/02/10/guardian-epidemic-untreatable-back-and-neck-pain-costs-billions. 5) Fehlings, M. G., Jha, N. K., Hewson, S. M., Massicotte, E. M., Kopjar, B., & Kalsi-Ryan, S. (2012). Is surgery for cervical spondylotic myelopathy cost-effective?

A cost-utility analysis based on data from the AOSpine North America prospective CSM study. Journal of neurosurgery. Spine, 17(1 Suppl), 89–93. https://doi.org/10.3171/2012.6.AOSPINE111069

6) Sostel. "Eye-Gaze and Dwell - Mixed Reality. Mixed Reality | Microsoft Docs, https://docs.microsoft.com/en-us/windows/mixed-reality/design/gaze-and-dwell-eyes.





- Programming costs over the semester estimated ~\$10,000

- Overall Market: Spinal pain industry costs the US \$88 billion per year - Target Gap: A high efficacy, low cost system to help lower surgery cost - Market Size: The 1.62 million spinal surgery patients and their hospital

- The main userbase will be the OR staff, making the main customer target being the hospitals purchasing this system for its employees - System costs will be offset by increased surgery efficacy and efficiency,

- Actual product (software) not patentable because it is a form of text - Solution workflow too ideologically simple to patent (it is just another

- Our application will be integrated with Medtronic's T2 Corpectomy System, typically used for medically necessary corpectomies that are

- If there is an increase in price, the patient may or may not see this

- Use of complex surgical systems involving unfamiliar tools can be improved with information available using augmented reality before the

- Our application uses augmented reality components to display

- Use of head gaze allows for minimal hand navigation of tool information - Our application can reduce sanitization costs for tool sets that were used